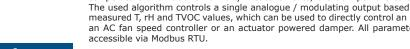




Intelligent air quality sensor with buzzer

The FCVCXB-R series are intelligent sensors with integrated audible alarm. They feature adjustable temperature, relative humidity and TVOC ranges. The TVOC concentration is an accurate indicator for indoor air quality. Based on the temperature and relative humidity measurements, the dew point is calculated. The used algorithm controls a single analogue / modulating output based on the measured T, rH and TVOC values, which can be used to directly control an EC fan, an AC fan speed controller or an actuator powered damper. All parameters are





Key features

- Selectable temperature, relative humidity and TVOC ranges
- Spring contact terminal block
- Fan speed control based on T, rH and TVOC
- Inset or surface mounting
- Bootloader for updating the firmware via Modbus RTU communication
- Ambient light sensor with adjustable 'active' and 'standby' level
- Replaceable audible alarm output (OFF, continuous or pulsed)
- Replaceable TVOC sensor element
- Modbus RTU communication
- 3 LEDs with adjustable light intensity for status indication
- · Long-term stability and accuracy

	Technic	cal specifications	
Analogue / modulating output	0 −10 VDC mode: $R_L \ge 50 \text{ k}\Omega$		
	0 −20 mA mode: $R_L \le 500 Ω$		
	PWM mode: PWM Frequency: 1 kHz, min. load 50 k Ω (R _L \geq 50 k Ω) PWM voltage level 3,3 VDC or 12 VDC		
Warm-up time	15 minutes		
Typical range of use	Temperature range	0-50 °C	
	Relative humidity range	0—95 % rH (non-condensing)	
	TVOC range	0-60.000 ppb	
	± 0,4 °C (range 0-50 °C)		
Accuracy	± 3% rH (range 0—100 %)		
	±15 % TVOC (range 0—60.000 ppb)		
Protection standard	IP30 (according to EN 60529)		

Area of use

- Demand controlled ventilation based on temperature, relative humidity and TVOC
- Suitable for residential and commercial buildings
- · For indoor use only

	Article	
Article code	Supply	Imax
FCVCGB-R	18-34 VDC	132 mA
	15-24 VAC ±10%	132 IIIA
FCVCFB-R	18-34 VDC	79 mA

		Wiring and	d connections	
Article code	FCVCFB-R	FCVCGB-R		
V+	18-34 VDC	18-34 VDC	15-24 VAC ±10%	
V-	Ground	Common ground	AC ~	
Α	Modbus RTU (RS485), signal A			
/B	Modbus RTU (RS485), signal /B			
Ao	Analogue / modulating output (0 $-10~\text{VDC}$ / 0 $-20~\text{mA}$ / PWM)			
GND	Ground AO	Common ground		
Connections	Spring contact terminal block, cable cross section: 2,5 mm²; pitch 5 mm; shielded cable			

Attention! The -F version of the product is not suited for 3-wire connection. It has separate grounds for power supply and analogue output. Connecting both grounds together might result in incorrect measurements. Minimum 4 wires are required to connect -F type sensors.

The -G version is intended for 3-wire connection and features a 'common ground'. This means that the ground of the analogue output is internally connected with the ground of the power supply. For this reason, -G and -F types cannot be used together on the same network. Never connect the common ground of -G type articles to other devices powered by a DC voltage. Doing so might cause permanent damage to the connected devices.

Indications



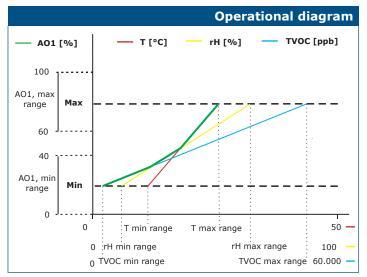
1 - Red LED	On	Measured temperature, relative humidity or TVOC values are out of range		
	Blinking	Communication with one of the sensors fails		
2 - Yellow LED	On	Measured temperature, relative humidity or TVOC values are in the alert range		
	Blinking	Modbus communication has stopped and HR8 is activated (Modbus timeout > 0 seconds)		
3 - Green LED	On	Measured temperature, relative humidity or TVO0 values are within range		
	Blinking	TVOC sensor is warming up		
4 - Ambient light sensor		Low light intensity / Active / Standb		
5 - Buzzer	Adjustable audible alarm, activated simultaneously with the yellow or red LED (the measurement has exceeded the alert value)			
6 - PROG header, P1	1 2 3 4 5	Put a jumper onto pins 1 and 2 and wait for at least 5 seconds to reset the Modbus communication parameters		
	1 2 3 4 5	Put a jumper onto pins 3 and 4 and restart the supply to enter bootloader mode		
7 - TVOC sensor element		Replaceable in case of faulty operation		

Note: By default, the LED indicators visualise the measured TVOC level. When the sensor is in bootloader mode, the green and yellow LEDs flash alternately. During the firmware download,, the red LED is flashing additionally.

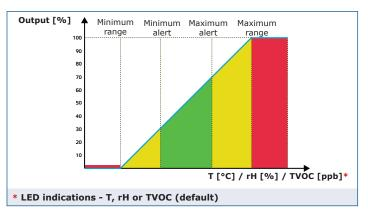


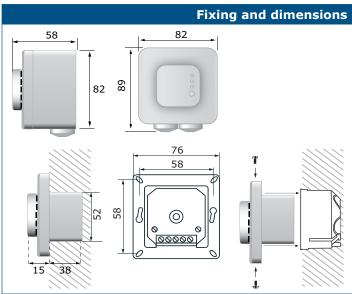


Intelligent air quality sensor with buzzer



Note: TVOC measurements will return 0 ppb during warm-up time. The output changes automatically depending on the highest of the T, rH or TVOC values, i.e. the highest of the three output values controls the output. See the green line in the operational diagram above. One or multiple sensors can be deactivated. E.g. it is also possible to control the output based on the measured TVOC values only.





Standards

- Low Voltage Directive 2014/35/EC
 EN 60529:1991 Degrees of protection provided by enclosures (IP Code) Amendment AC:1993 to EN 60529
 - EN 60730-1:2011 Automatic electrical controls for household and similar use -Part 1: General requirements

• EMC directive 2014/30/EU:

- EN 60730-1:2011 Automatic electrical controls for household and similar use -
- Part 1: General requirements EN 61000-6-1:2007 Electromagnetic compatibility (EMC) Part 6-1: Generic standards Immunity for residential, commercial and light industrial environments
- EN 6100-6-3:2007 Electromagnetic compatibility (EMC) Part 6-3: Generic standards Emission standard for residential, commercial and light-industrial environments Amendments A1:2011 and AC:2012 to EN 61000-6-3
- EN 61326-1:2013 Electrical equipment for measurement, control and laboratory use EMC requirements Part 1: General requirements
- EN 61326-2-3:2013 Electrical equipment for measurement, control and laboratory use EMC requirements Part 2-3: Particular requirements Test configuration, operational conditions and performance criteria
- WEEE 2012/19/EC
- RoHs Directive 2011/65/EC

Packaging



Article	Packaging	Length [mm]	Width [mm]	Height [mm]	Net weight	Gross weight
FCVCFB-R FCVCGB-R	Unit (1 pc.)	95	85	70	0,2 kg	0,21 kg
	Carton (10 pcs.)	492	182	84	2 kg	2,3 kg
	Box (60 pcs.)	590	380	280	12 kg	14,2 kg

Global trade item numbers (GTIN) Packaging FCVCFB-R FCVCGB-R Unit 05401003017869 05401003017876 05401003302491 05401003302507 Carton 05401003503607 05401003503614 Box

Modbus registers



The Sensistant Modbus configurator allows you to easily monitor and/or configure Modbus parameters.

The parameters of the unit can be monitored / configured through the 3SModbus software platform. You can download it from the following link:



https://www.sentera.eu/en/3SMCenter

For more information about the Modbus registers, please refer to the product Modbus Register Map.